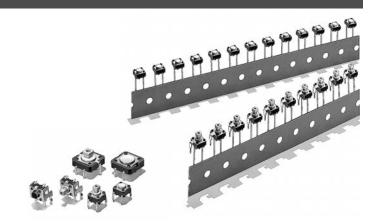
# Tactile Switch B3F

#### Miniature, Space-Saving Tactile Switch Provides Long Service Life and Easy Mounting

- Extended mechanical/electrical service life: 10 x 10<sup>6</sup> operations for 12 x 12 mm type and 1 x 10<sup>6</sup> operations for the 6 x 6 mm type
- Ideal for applications such as audio, office and communications equipment, measuring instruments, TVs, VCRs, etc.
- Taped radial type, vertical type and high force types are available.
- Gold plated models available for increased contact reliability, resistance to corrosive gas and insulation fault prevention for ion migration in harsh environments
- RoHS Compliant



### **Ordering Information**

### **■** B3F-1□□□, B3F-3□□□

#### 6 x 6 mm type

Туре	Plunger	Switch height	Operating force	Model	Model		
				Without ground termina	With ground terminal		
				Bags	Bags		
Standard	Flat	4.3 mm	General-purpose: 100	g <b>B3F-1000</b>	B3F-1100		
			150	g <b>B3F-1002</b>	B3F-1102		
			High-force: 260	g <b>B3F-1005</b>	B3F-1105		
		5.0 mm	General-purpose: 100	g <b>B3F-1020</b>	B3F-1120		
	2 8		150	g <b>B3F-1022</b>	B3F-1122		
			High-force: 260	g <b>B3F-1025</b>	B3F-1125		
		5.0 mm (7.5 mm pitch)	General-purpose: 100	)g —	B3F-1110		
	Projected	7.3 mm	General-purpose: 100	g <b>B3F-1050</b>	B3F-1150		
	(and		150	g <b>B3F-1052</b>	B3F-1152		
			High-force: 260	g <b>B3F-1055</b>	B3F-1155		
Vertical	Flat	5.0 mm  General-purpose: 100 g High-force: 260 g  5.0 mm (7.5 mm pitch)  General-purpose: 100 g High-force: 100 g High-force: 260 g  High-force: 260 g  High-force: 260 g  High-force: 260 g  High-force: 260 g  High-force: 260 g  High-force: 260 g  General-purpose: 100 g High-force: 260 g  General-purpose: 100 g High-force: 260 g  High-force: 260 g  High-force: 260 g  High-force: 260 g  High-force: 260 g  High-force: 260 g  High-force: 260 g	General-purpose: 100	g —	B3F-3100		
	- C-		g —	B3F-3102			
	1900		General-purpose:         100 g         B3F-1000         B           High-force:         260 g         B3F-1005         B           General-purpose:         100 g         B3F-1020         B           High-force:         260 g         B3F-1022         B           High-force:         260 g         B3F-1025         B           General-purpose:         100 g         —         B           General-purpose:         100 g         B3F-1050         B           High-force:         260 g         B3F-1055         B           General-purpose:         100 g         —         B           High-force:         260 g         —         B           General-purpose:         100 g         —         B           High-force:         260 g         —         B           High-force:         260 g         —         B           General-purpose:         100 g         —         B           High-force:         260 g         —         B           General-purpose:         100 g         —         B           High-force:         260 g         —         B           General-purpose:         100 g         —         B <td>B3F-3105</td>	B3F-3105			
		3.85 mm	General-purpose: 100	g —	B3F-3120		
	8 9 9		150	g —	B3F-3122		
			High-force: 260	g —	B3F-3125		
	Projected	6.15 mm	General-purpose: 100	g —	B3F-3150		
			150	g   —	B3F-3152		
			High-force: 260	g —	B3F-3155		

Important Note: Switches cannot be water-washed.

### **■** B3F-1□□□-G

### 6 x 6 mm type with Gold Plating

Туре	Plunger	Switch height	Form of shipment	Model	
			operating force	Without ground terminal	With ground terminal
			Bags (1		
6 x 6 mm switches with gold plating		4.3 mm	180 g	B3F-1002-G	B3F-1102-G
		5.0 mm		B3F-1022-G	B3F-1122-G

Note: The minimum order is 100 Switches. Order in multiples of the minimum order.

**■** B3F-4□□□, B3F-5□□□

### 12 x 12 mm type

Туре	Plunger Switch height Operating force		Operating force	Model			
				Without ground terminal	With ground terminal		
				Bags	Bags		
Standard	Flat	4.3 mm	General-purpose: 130 g	B3F-4000	B3F-4100		
			High-force: 260 g	B3F-4005	B3F-4105		
	Projected	7.3 mm	General-purpose: 130 g	B3F-4050	B3F-4150		
			High-force: 260 g	B3F-4055	B3F-4155		
Long service life	Flat	4.3 mm	General-purpose: 130 g	B3F-5000	B3F-5100		
	Projected	7.3 mm		B3F-5050	B3F-5150		
High reliability gold-plated contact	Flat	4.3 mm		B3F-5001	B3F-5101		
	Projected	7.3 mm		B3F-5051	B3F-5151		

Important Note: Switches cannot be water-washed.

#### **■ B3F-6**□□□

## Taped Radial (Auto Insertion) 6 x 6 mm type

Туре	Plunger	Switch height Operating force		Model	Model		
				Without ground terminal	With ground terminal		
B3F-6000	Flat	4.3 mm	General-purpose: 100 g	B3F-6000	B3F-6100		
	Without ground terminal	B3F-6102					
		5.0 mm	General-purpose: 100 g	B3F-6020	B3F-6120		
			High-force: 150 g	B3F-6022	B3F-6122		
	Projected	7.3 mm	General-purpose: 100 g	B3F-6050	B3F-6150		
			High-force: 150 g	B3F-6052	B3F-6152		

**Note:** The above switches must be ordered in units of 1,000. **Important Note:** Switches cannot be water-washed.

#### Accessories

See "B32" Tactile Switch Key Top data sheet for keycaps that fit projected plunger B3F models.

### **■ Plunger Identification Tables**

Use these tables to determine tactile switch type by plunger color.

Plunger color	Operating force	Туре
Ivory	100 g	B3F-1000, 1100, 1050, 1150, 3100, 3150, 6000, 6100, 6050, 6150
Black	100 g	B3F-1020, 1120, 1110, 3120, 6020, 6120
Yellow	150 g	B3F-1002, 1102, 1052, 1152, 3102, 3152, 6002, 6102, 6052, 6152
	180 g	B3F-1002-G, 1102-G
Gray	150 g	B3F-1022, 1122, 3122, 6022, 6122
	180 g	B3F-1022-G, 1122-G
Orange	260 g	B3F-1005, 1105, 1055, 1155, 3105, 3155, 6005, 6055
Pink	260 g	B3F-1025, 1125, 3125, 6025

Plunger color	Operating force	Туре
Ivory	130 g	B3F-4000, 4100, 4050, 4150
Yellow	260 g	B3F-4005, 4105, 4055, 4155
Blue	130 g	B3F-5000 Series

### **Specifications**

### **■** Characteristics

	Part Number						
	B3F-1	B3F-4□□□	B3F-5□□□	B3F-6□□□	B3F-1□□□-G		
Contact form	SPST-NO						
Switching capacity	1 to 50 mA, 5 to 24 VD	1 to 50 mA, 5 to 24 VDC (resistive load)  100 µA to 5 to 24 VDC (resistive load)  1 to 50 mA, 5 to 24 VDC (resistive load)					
Contact resistance	100 mΩ max. (rated: 1	100 mΩ max. (rated: 1mA, 5VDC) 100 mΩ max. (rated: 100 μA					
Insulation resistance	100 MΩ min. (at 250 V	DC)					
Dielectric strength	500 VAC, 50/60 Hz for	1 minute					
Bounce time	5 ms max.	5 ms max.					
Vibration resistance	Malfunction durability:	Malfunction durability: 10 to 55 Hz, 1.5 mm double amplitude for 30 to 60 s					
Shock resistance	Mechanical durability: 1,000 m/s² (approx. 100 G) Malfunction durability: 100 m/s² (approx. 10 G)						
Ambient operating temperature	-25° to 70°C (at 60% F	-25° to 70°C (at 60% RH max.) with no icing or condensation					
Ambient operating humidity	35% to 85% RH (at 5 to 35 °C)						
Weight	Approx. 0.25 g	Approx. 0.85 g		Approx. 0.25 g			

Note: Data shown are of initial value.

### **■** Life Expectancy

8F-1000, B3F-3000, B3F-6000:
1,000,000 operations min (OF: 100gf) (B3F-1070: 500,000 operations min)
300,000 operations min (OF: 150 gf)
100,000 operations min (OF: 260gf)
F-G:
300,000 operations min (OF: 180gf)
8F-4000:
3,000,000 operations min (OF: 130gf)
1,000,000 operations min (OF: 260gf)
F-5000:
10,000,000 operations min.

### **■** Operating Characteristics

Characteristics				Part Number				
	B3F-1□□□ / -3□□□		B3F-4□□□ / -5□□□		B3F-6□□□		B3F-1□□□-G	
	General purpose type		High force type	General purpose type	High force type	General purpose type	High force type	General purpose type
Operating force (OF)	100 ± 30 g	150 ± 50 g	260 ± 70 gf	130 ± 50 g	$260 \pm 70 \text{ g}$	100 ± 30 g	150 ± 50 g	180 ± 50 g
Release force (RF) min.	20 g 50 g		50 gf	30 g	50 g	20 g	50 g	50 g
Pretravel (PT)	0.25 <sup>+0.2</sup> / <sub>-0.1</sub> mm		1	0.3 <sup>+0.2</sup> / <sub>-0.1</sub> mm		0.25 <sup>+0.2</sup> / <sub>-0.1</sub> mm		n

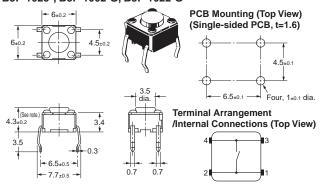
### **Dimensions**

- **Note: 1.** Unless otherwise specified, all units are in millimeters and a tolerance of  $\pm 0.4$  mm applies to all dimensions.
  - 2. Terminal numbers are not indicated on this switch. With the switch turned over so that the logo mark "OMRON" is visible on the upper part of the rear side of the switch base, the terminal on the right of the logo mark is numbered "1" and that on the bottom right is "3." Accordingly, two terminals on the left side are numbered "2" and "4" respectively.

#### ■ 6 x 6 mm Models

### Standard, Flat Plunger Type (without Ground Terminal)

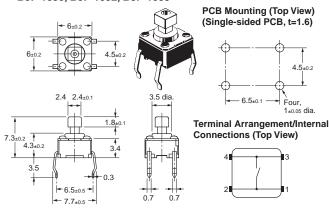
B3F-1000, B3F-1002, B3F-1005, B3F-1020\*, B3F-1022\*, B3F-1025\*, B3F-1002-G, B3F-1022-G\*



<sup>\*</sup> The height of B3F-1020, B3F-1022, B3F-1025, and B3F-1026 is 5±0.2 mm.

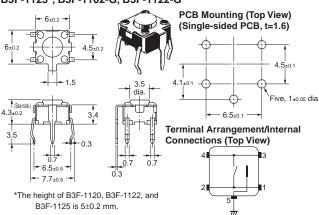
### Standard, Projected Plunger Type (without Ground Terminal)

B3F-1050, B3F-1052, B3F-1055



### Standard, Flat Plunger Type (with Ground Terminal, Pitch: 6.5 mm)

B3F-1100, B3F-1102, B3F-1105, B3F-1120\*, B3F-1122\*, B3F-1125\*, B3F-1102-G, B3F-1122-G\*



### Standard, Projected Plunger Type (with Ground Terminal)

B3F-1150, B3F-1152, B3F-1155

PCB Mounting (Top View) (Single-sided PCB, t=1.6)

4.5±0.1

4.5±0.1

1.8±0.1

1.8±0.1

1.8±0.1

1.8±0.1

1.8±0.1

1.8±0.1

1.8±0.1

1.8±0.1

1.8±0.1

1.8±0.1

1.8±0.1

1.8±0.1

1.8±0.1

1.8±0.1

1.8±0.1

1.8±0.1

1.8±0.1

1.8±0.1

1.8±0.1

1.8±0.1

1.8±0.1

1.8±0.1

1.8±0.1

1.8±0.1

1.8±0.1

1.8±0.1

1.8±0.1

1.8±0.1

1.8±0.1

1.8±0.1

1.8±0.1

1.8±0.1

1.8±0.1

1.8±0.1

1.8±0.1

1.8±0.1

1.8±0.1

1.8±0.1

1.8±0.1

1.8±0.1

1.8±0.1

1.8±0.1

1.8±0.1

1.8±0.1

1.8±0.1

1.8±0.1

1.8±0.1

1.8±0.1

1.8±0.1

1.8±0.1

1.8±0.1

1.8±0.1

1.8±0.1

1.8±0.1

1.8±0.1

1.8±0.1

1.8±0.1

1.8±0.1

1.8±0.1

1.8±0.1

1.8±0.1

1.8±0.1

1.8±0.1

1.8±0.1

1.8±0.1

1.8±0.1

1.8±0.1

1.8±0.1

1.8±0.1

1.8±0.1

1.8±0.1

1.8±0.1

1.8±0.1

1.8±0.1

1.8±0.1

1.8±0.1

1.8±0.1

1.8±0.1

1.8±0.1

1.8±0.1

1.8±0.1

1.8±0.1

1.8±0.1

1.8±0.1

1.8±0.1

1.8±0.1

1.8±0.1

1.8±0.1

1.8±0.1

1.8±0.1

1.8±0.1

1.8±0.1

1.8±0.1

1.8±0.1

1.8±0.1

1.8±0.1

1.8±0.1

1.8±0.1

1.8±0.1

1.8±0.1

1.8±0.1

1.8±0.1

1.8±0.1

1.8±0.1

1.8±0.1

1.8±0.1

1.8±0.1

1.8±0.1

1.8±0.1

1.8±0.1

1.8±0.1

1.8±0.1

1.8±0.1

1.8±0.1

1.8±0.1

1.8±0.1

1.8±0.1

1.8±0.1

1.8±0.1

1.8±0.1

1.8±0.1

1.8±0.1

1.8±0.1

1.8±0.1

1.8±0.1

1.8±0.1

1.8±0.1

1.8±0.1

1.8±0.1

1.8±0.1

1.8±0.1

1.8±0.1

1.8±0.1

1.8±0.1

1.8±0.1

1.8±0.1

1.8±0.1

1.8±0.1

1.8±0.1

1.8±0.1

1.8±0.1

1.8±0.1

1.8±0.1

1.8±0.1

1.8±0.1

1.8±0.1

1.8±0.1

1.8±0.1

1.8±0.1

1.8±0.1

1.8±0.1

1.8±0.1

1.8±0.1

1.8±0.1

1.8±0.1

1.8±0.1

1.8±0.1

1.8±0.1

1.8±0.1

1.8±0.1

1.8±0.1

1.8±0.1

1.8±0.1

1.8±0.1

1.8±0.1

1.8±0.1

1.8±0.1

1.8±0.1

1.8±0.1

1.8±0.1

1.8±0.1

1.8±0.1

1.8±0.1

1.8±0.1

1.8±0.1

1.8±0.1

1.8±0.1

1.8±0.1

1.8±0.1

1.8±0.1

1.8±0.1

1.8±0.1

1.8±0.1

1.8±0.1

1.8±0.1

1.8±0.1

1.8±0.1

1.8±0.1

1.8±0.1

1.8±0.1

1.8±0.1

1.8±0.1

1.8±0.1

1.8±0.1

1.8±0.1

1.8±0.1

1.8±0.1

1.8±0.1

1.8±0.1

1.8±0.1

1.8±0.1

1.8±0.1

1.8±0.1

1.8±0.1

1.8±0.1

1.8±0.1

1.8±0.1

1.8±0.1

1.8±0.1

1.8±0.1

1.8±0.1

1.8±0.1

1.8±0.1

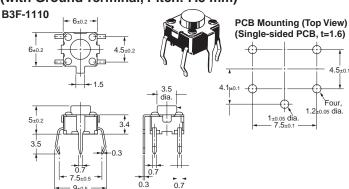
1.8±0.1

1.8±0.1

1.8±0.1

1.8

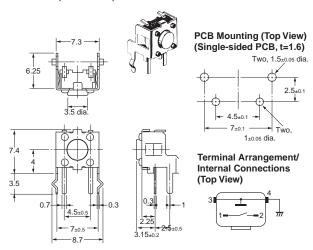
### Standard, Flat Plunger Type (with Ground Terminal, Pitch: 7.5 mm)



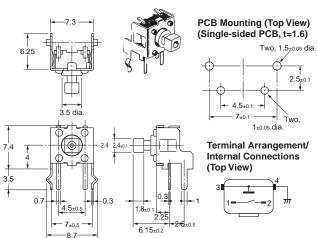
### Terminal Arrangement/Internal Connections (Top View)



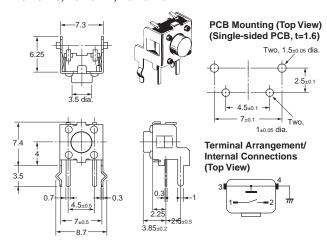
#### Side-operated, Flat Plunger Type B3F-3100, B3F-3102, B3F-3105



#### Side-operated, Projected Plunger Type B3F-3150, B3F-3152, B3F-3155



#### Side-operated, Flat Plunger Type (Height: 3.85 mm) B3F-3120, B3F-3122, B3F-3125



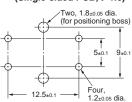
#### ■ 12 x 12 mm Models

Standard, Long-life, and High-reliability Models Flat Plunger Type (without Ground Terminal)

B3F-4000, B3F-4005, B3F-5000, B3F-5001



PCB Mounting (Top View) (Single-sided PCB, t=1.6)



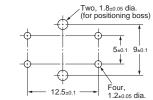
**Terminal Arrangement/** Internal Connections (Top View) 3.5

Standard, Long-life, and High-reliability Models **Projected Plunger Type** (without Ground Terminal)

B3F-4050, B3F-4055, B3F-5050, B3F-5051



**PCB Mounting (Top View)** (Single-sided PCB, t=1.6)



3.8±0. 7.1 dia. 3.5 3.5 13.8±0.5

**Terminal Arrangement/** Internal Connections (Top View)



Standard, Long-life, and High-reliability Models Flat Plunger Type (with Ground Terminal)

13.8±0.5

B3F-4100, B3F-4105, B3F-5100, B3F-5101



PCB Mounting (Top View)

(Single-sided PCB, t=1.6)

Two, 1.8±0.05 dia. (for positioning boss)

Five.

1.2+0.05 dia

**Projected Plunger Type** (with Ground Terminal)

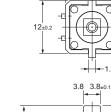
Standard, Long-life,

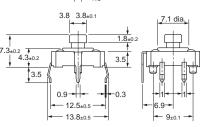
and High-reliability Models

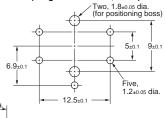
B3F-4150, B3F-4155, B3F-5150, B3F-5151



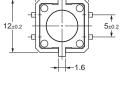
PCB Mounting (Top View) (Single-sided PCB, t=1.6)



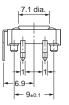




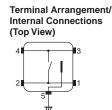
Terminal Arrangement/ Internal Connections (Top View)



3.5 3.5 0.9 - 12 5+0 5 - 13.8±0.5 - 9±0.1



6.9±0.1

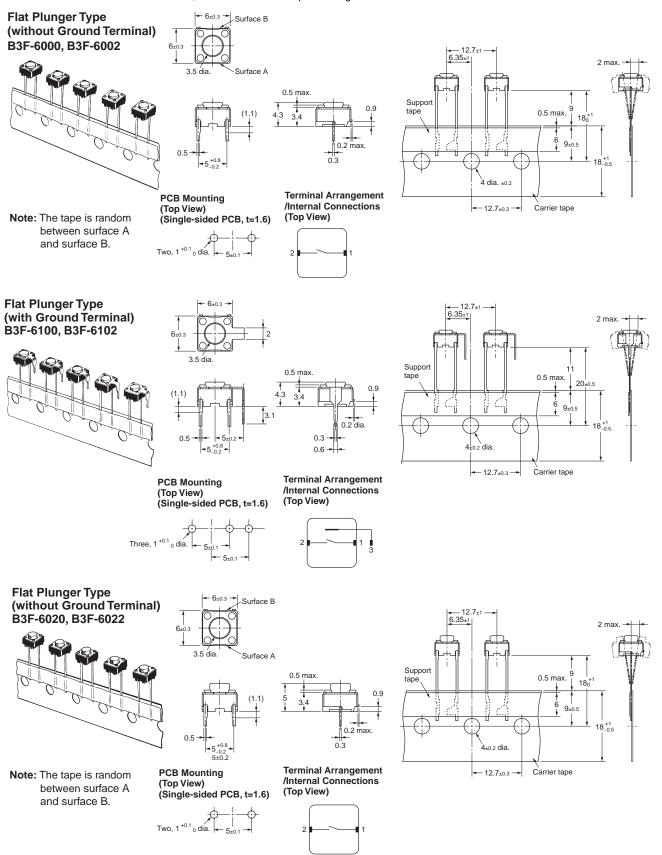


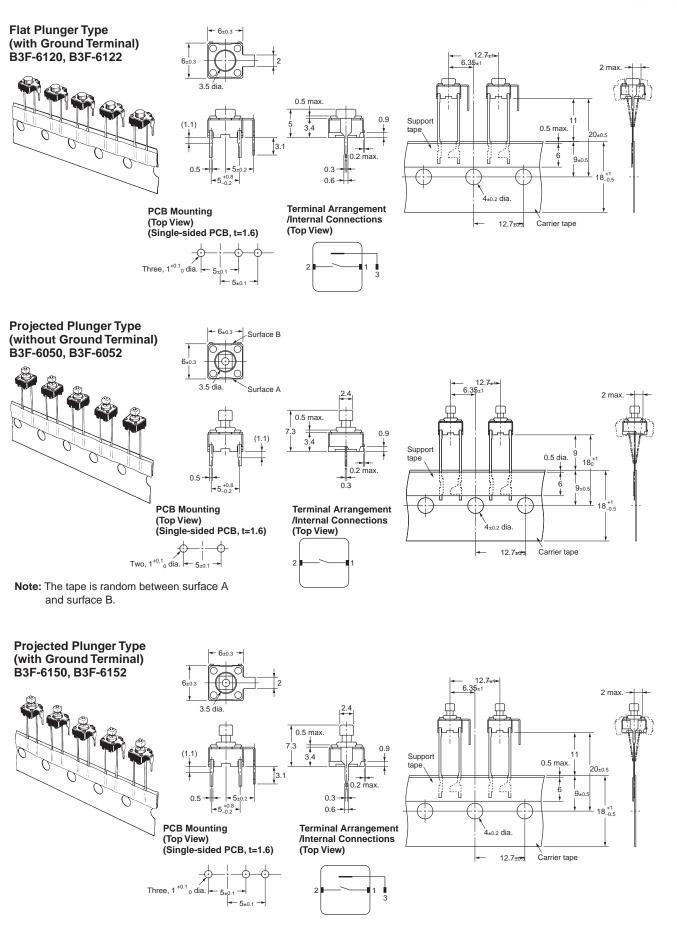
12.5±0.



#### ■ 6 x 6 mm Radial Taped Models: Sold in units of 1,000 switches

Note: Terminal numbers are not indicated on this switch. With the switch turned over so that the logo mark "OMRON" is visible on the upper part of the rear side of the switch base, the terminal on the top of the logo mark is numbered "1" and that on the bottom is "2."



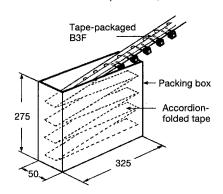


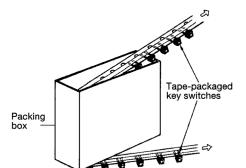
### **Hints on Correct Use**

See the Tactile Switch User's Guide, "Tactile Switches - Technical Information" for information regarding processing and handling.

### ■ Taped Radial (Auto Insertion) Packaging

- Tactile switches packed on tape are placed into packing boxes as
- Number of switches per box: 1,000





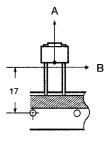
• Tape may be drawn from the box either from the top or from the bottom.

### **■** Taping Strength

The tactile switches will not release from the tape when pulled in directions A and B at the following forces.

A: 500 g


B: 100 g



### **Precautions**

Be sure to read the precautions common to all Tactile Switches, contained in the Technical User's Guide, "Tactile Switches, Technical Information" for correct use.

### OMRON





All sales are subject to Omron Electronic Components LLC standard terms and conditions of sale, which can be found at http://www.components.omron.com/components/web/webfiles.nsf/sales\_terms.html

**ALL DIMENSIONS SHOWN ARE IN MILLIMETERS.**To convert millimeters into inches, multiply by 0.03937. To convert grams into ounces, multiply by 0.03527.

### OMRON

**OMRON ELECTRONIC COMPONENTS LLC** 55 E. Commerce Drive, Suite B

Schaumburg, IL 60173

847-882-2288

Cat. No. X303-E-1a

08/11

**OMRON ON-LINE** 

Global - http://www.omron.com USA - http://www.components.omron.com

Specifications subject to change without notice Printed in USA

Tactile Switch **B3F**